Gilbert Duncan (Orcid ID: 0000-0003-1859-7012)

Sydes Matthew R. (Orcid ID: 0000-0002-9323-1371)

Abiraterone for metastatic prostate cancer

Title: Abiraterone acetate plus prednisolone for metastatic patients starting

hormone therapy: 5-year follow-up results from the STAMPEDE

randomised trial (NCT00268476)

Running title: Abiraterone for metastatic prostate cancer

Version and date: Version 4.02; (24-Mar-2022)

Authors Name

ORCID Affiliation

Nicholas D James 0000-0002-7314-8204

Institute of Cancer Research, London, UK

Twitter: @Prof_Nick_James

Noel W Clarke

0000-0001-7776-8059

The Departments of Surgery & Urology, The Christie & Salford Royal

Hospitals, Manchester, UK

Adrian Cook

0000-0003-4417-2632

MRC Clinical Trials Unit at UCL, Institute of Clinical Trials & Methodology,

UCL, London, UK

Adnan Ali

0000-0002-8344-3776

The Christie NHS Foundation Trust, Manchester, UK

Alex P Hoyle

(none)

Salford Royal HS Foundation Trust, Manchester. UK

Gert Attard

0000-0002-4811-7983

UCL Cancer Institute, University College London, London, UK

Twitter: @AttardLab

Chris D Brawley

0000-0003-3641-278x

MRC Clinical Trials Unit at UCL, Institute of Clinical Trials & Methodology,

UCL, London, UK

Simon Chowdhury

(none)

Guy's, King's, and St. Thomas' Hospitals, and Sarah Cannon Research

Institute, London, UK
Twitter: @SCSerendipity1

This article has been accepted for publication and undergone full peer review but has not been through the copyediting, typesetting, pagination and proofreading process which may lead to differences between this version and the Version of Record. Please cite this article as doi: 10.1002/ijc.34018

William R Cross

0000-0001-9276-3053

St James University Hospital, Leeds, UK,

David P Dearnaley

0000-0002-3954-2806

The Institute of Cancer Research and Royal Marsden NHS Foundation

Trust, London, UK

Johann S de Bono

0000-0002-2034-595X

Institute of Cancer Research, London, UK

Carlos Diaz Montana

0000-0001-9082-4596

MRC Clinical Trials Unit at UCL, Institute of Clinical Trials & Methodology,

UCL, London, UK

Duncan Gilbert

0000-0003-1859-7012

MRC Clinical Trials Unit at UCL, Institute of Clinical Trials & Methodology,

UCL, London, UK

Silke Gillessen

0000-0001-5746-6555

Istituto Oncologico della Svizzera Italiana, Bellinzona, Switzerland

Twitter: @Silke_Gillessen

Clare Gilson

0000-0001-6935-3232

MRC Clinical Trials Unit at UCL, Institute of Clinical Trials & Methodology,

UCL, London, UK;

Royal Marsden Hospital, London, UK

Rob J Jones

0000-0002-2904-6980

Beatson West of Scotland Cancer Centre, University of Glasgow, Glasgow,

UK

Ruth E Langley

0000 0002 9706 016x

MRC Clinical Trials Unit at UCL, Institute of Clinical Trials & Methodology,

UCL, London, UK

Zafar I Malik

(none)

 $The \ Clatter bridge \ Cancer \ Centre \ NHS \ Foundation \ Trust, Bebington, UK$

David J Matheson

0000-0002-3695-3167

University of Wolverhampton, Wolverhampton, UK

Robin Millman

(none)

(PPI) c/o MRC CTU at UCL

Chris C Parker

(none)

 $Royal\ Marsden\ Hospital\ and\ Institute\ of\ Cancer\ Research,\ Sutton,\ UK$

Twitter: @PCaParker

Cheryl Pugh

0000-0003-4584-9780

MRC Clinical Trials Unit at UCL, Institute of Clinical Trials & Methodology, UCL, London, UK

Hannah Rush

0000-0001-9550-8808

MRC Clinical Trials Unit at UCL, Institute of Clinical Trials & Methodology, UCL, London, UK & Guys and St Thomas' NHS Foundation Trust, London, United Kingdom

J Martin Russell

0000-0003-4594-4155

Institute of Cancer Sciences, University of Glasgow, Glasgow, UK; Beatson West of Scotland Cancer Centre, Glasgow, UK

Dominic R Berthold 0000-0002-1552-6617

Centre Hospitalier Universitaire Vaudois (CHUV), Switzerland

Michelle L Buckner

(none)

MRC Clinical Trials Unit at UCL, Institute of Clinical Trials & Methodology, UCL, London, UK

Malcolm D Mason

0000-0003-1505-2869

Velindre Hospital, Cardiff, UK

Alastair WS Ritchie

(none)

Gloucestershire Hospitals NHS Foundation Trust, Gloucester, UK

Alison J Birtle

0000-0002-2621-0909

Rosemere Cancer Centre, Lancashire Teaching Hospitals, University of Manchester, University of Central Lancashire, UK

Susannah J Brock

0000-0002-7561-0052

University Hospital Dorset, UK

Prantik Das

0000-0003-2976-4410

University Hospitals of Derby and Burton NHS Foundation Trust

Dan Ford

(none)

City Hospital, Cancer Centre at Queen Elizabeth Hospital, Birmingham

Joanna Gale

(none)

Portsmouth Hospitals University Trust, Portsmouth, UK

Warren Grant

0000-0002-9677-5198

Gloucestershire Oncology Centre, Cheltenham General Hospital, UK

Emma K Gray

(none)

Musgrove Park Hospital, Taunton, UK

Peter Hoskin

0000-0001-8323-9567

Mount Vernon Cancer Centre, Northwood, UK

Mohammad M Khan

(none)

Department of Oncology Castle Hill Hospital, Hull, UK; Scarborough

General Hospital, Scarborough, UK

Caroline Manetta

(none)

Brighton and Sussex University Hospitals NHS Trust, Brighton, UK

Neil J McPhail

(none)

Raigmore Hospital, Inverness, UK

Joe M O'Sullivan

0000-0001-6999-2739

Patrick G Johnston Centre for Cancer Research, Queen's University Belfast,

UK

Omi Parikh

0000-0003-4181-7124

Rosemere Cancer Centre, Lancashire Teaching Hospitals NHS Trust, UK

Carla Perna

0000-0002-3035-2408

Royal Surrey NHS Foundation Trust, Guildford, UK

Carmel J Pezaro

0000-0003-2471-5265

Sheffield Teaching Hospitals NHS Foundation Trust, Sheffield, UK

Andrew S Protheroe

0000-0001-9413-0575

Oxford University Hospitals NHS Foundation Trust

Angus J Robinson

(none)

Sussex Cancer Centre, Brighton

Sarah M Rudman

(none)

Guy's & St Thomas' NHS Foundation Trust, London, UK

Denise J Sheehan

(none)

Royal Devon & Exeter NHS Foundation Trust, Exeter, UK

Narayanan N Srihari

(none)

Shrewsbury & Telford Hospitals NHS Trust

Isabel Syndikus

0000-0001-5781-2067

The Clatterbridge Cancer Centre NHS Foundation Trust, Bebington, UK

Jacob Tanguay

(none)

Velindre Cancer Centre, Cardiff

Carys W Thomas

(none)

Kent Oncology Centre, UK

Salil Vengalil

(none)

University Hospital North Midlands NHS Trust

John Wagstaff

0000-0002-1140-5981

Swansea University and the South West Wales Cancer Centre

James P Wylie

(none)

The Christie NHS Foundation Trust, Manchester, UK

Mahesh KB Parmar¹

0000-0003-0166-1700

MRC Clinical Trials Unit at UCL, Institute of Clinical Trials & Methodology,

UCL, London, UK

Twitter: @MaxParmarMRCUCL

Matthew R Sydes¹

0000-0002-9323-1371

MRC Clinical Trials Unit at UCL, Institute of Clinical Trials & Methodology,

UCL, London, UK Twitter: @MattSydes

¹ These authors contributed equally

Correspondence:

Professor Matthew R Sydes

E: m.sydes@ucl.ac.uk

CC: mrcctu.stampede@ucl.ac.uk

T: +44(0)7825995251

Twitter: @MattSydes, @MRCCTU

ABBREVIATION LIST

Abbreviation	Term
AA	Abiraterone acetate
AAP	Abiraterone acetate + prednisone/prednisolone
ADT	Androgen deprivation therapy
BP	Blood pressure
CI	Confidence interval
CRUK	Cancer Research UK
CT	Computerised Tomography (as in CT Scan)
CTCAE	Common Terminology Criteria for Adverse Events
CTU	Clinical Trials Unit
FFS	Failure-free survival
GnRH	Gonadotrophin-releasing hormone
HR	Hazard ratio
IQR	Inter-quartile range
mg	Milligrams
MRC	Medical Research Council
MRI	Magnetic Resonance Imaging
NHS	National Health Service
NIHR	National Institute of Health Research
NSAID	Non-Steroidal Anti-Inflammatory Drug
PSA	Prostate-specificantigen
QoL	Quality of Life
SAKK	Swiss Group for Clinical Cancer Research
SOC	Standard-of-care
SOC+AAP	Standard-of-care plus abiraterone acetate + prednisone/prednisolone
UCL	University College London
UK	United Kingdom
VS	Versus
WHO	World Health Organisation
yr	Year

NOVELTY AND IMPACT

Short version: STAMPEDE, the largest RCT of adding abiraterone to up-front hormone therapy for prostate cancer, including high-risk and low-risk metastatic disease, the only RCT incorporating this group. Long-term findings, with the longest patient exposure, support abiraterone as an effective treatment across newly-diagnosed metastatic prostate cancer. An updated, aggregate data meta-analysis of all available trials in this setting combines STAMPEDE with published long-term findings from LATITUDE, which recruited only patients with high-risk metastatic prostate cancer.

Long version: STAMPEDE is the largest randomised controlled trial of abiraterone added to upfront hormone therapy. This paper presents long-term follow-up data, representing in metastatic patients who have been on abiraterone for longer than in any other trial. STAMPEDE is the only trial to incorporate patients with low-risk metastatic disease. The findings support the utility of abiraterone as an effective treatment across the whole spectrum of patients with newly-diagnosed metastatic prostate cancer. The manuscript further combines the results with the published long-term findings of the LATITUDE trial, which recruited only patients with high-risk metastatic prostate cancer, and represents the first manuscript to present an updated meta-analysis of all the available trials in this setting.

ABSTRACT

Abiraterone acetate plus prednisolone (AAP) previously demonstrated improved survival in STAMPEDE, a multi-arm, multi-stage platform trial in men starting long-term hormone therapy for prostate cancer. This long-term analysis in metastatic patients was planned for 3yrs after the first results. Standard-of-care (SOC) was androgen deprivation therapy. The comparison randomized patients 1:1 to SOC-alone with or without daily abiraterone acetate 1000mg + prednisolone 5mg (SOC+AAP), continued until disease progression. The primary outcome measure was overall survival. Metastatic disease risk group was classified retrospectively using baseline CT and bone scans by central radiological review and pathology reports. Analyses used Cox proportional hazards & flexible parametric models, adjusted for baseline stratification factors. 1003 patients were contemporaneously randomized (Nov-2011--Jan-2014): median age 67yr; 94% newly-diagnosed; metastatic disease risk group: 48% high, 44% low, 8% un-assessable; median PSA 97ng/ml. At 6.1yr median follow-up, 329 SOC-alone deaths (118 low-risk, 178 high-risk) and 244 SOC+AAP deaths (75 low-risk, 145 high-risk) were reported. Adjusted HR=0.60 (95%CI:0.50—0.71; p=0.31x10.9) favoured SOC+AAP, with 5-yr survival improved from 41% SOC-alone to 60% SOC+AAP. This was similar in low-risk (HR=0·55; 95%CI:0·41—0·76) and high-risk (HR=0·54; 95%CI:0·43—0·69) patients. Median and current maximum time on SOC+AAP was 2.4yr and 8.1yr. Toxicity at 4yr post-randomisation was similar, with 16% patients in each group reporting grade 3 or higher toxicity. A sustained and substantial improvement in overall survival of all metastatic prostate cancer patients was achieved with SOC + abiraterone acetate + prednisolone, irrespective of metastatic disease risk group.

/27

INTRODUCTION

Intensifying Androgen Deprivation Therapy (ADT) with abiraterone, enzalutamide or apalutamide is effective for metastatic prostate cancer. ¹⁻⁷ The LATITUDE trial defined metastatic disease risk groups and recruited only patients from a pre-defined "high-risk" group. That trial has reported a sustained improvement in survival after a median of 52 months. The primary analysis of the STAMPEDE "abiraterone comparison" was presented in 2017 and reported clinically meaningful and statistically significant improvements in overall and progression-free survival for adding abiraterone acetate with prednisolone to life-long ADT compared to life-long ADT alone. ⁶ A long-term analysis was planned for three years after the primary analysis. In 2019, the STAMPEDE Trial Steering Committee, which includes members independent of the Trial Management Group, agreed that future analyses should present results separately for metastatic (M1) and non-metastatic (M0) patients.

We present here the long-term results of metastatic patients in the STAMPEDE "abiraterone comparison" with an increase in median follow-up to 73 months and an increase >50% in the number of deaths. This analysis also incorporates the separation of cases by metastatic disease risk group, classified retrospectively, using the system adopted in the LATITUDE trial.^{4,5} The extended follow-up from our previous paper ⁸ with additional events is of particular importance in clarifying treatment effects for patients with low-risk disease since they were excluded from the LATITUDE trial.^{4,5}

METHODS

The patients, design, treatment, and analytic approach have been described in detail previously⁶ and are summarised here.

Study Participants

For this comparison in STAMPEDE, eligible patients had metastatic prostate cancer that was newly-diagnosed or relapsing after previous local therapy and were initiating long-term androgen deprivation therapy (ADT) which had started no longer than 12 weeks prior to randomisation. There were no age restrictions, but patients were required to have no clinically significant cardiovascular history. For this analysis, patients had metastatic disease confirmed by scintigraphic bone scan and cross-sectional soft tissue imaging performed within twelve weeks of starting ADT.

Randomisation and masking

Patients were randomised centrally using a computerised algorithm, developed and maintained by the MRC Clinical Trials Unit. Minimisation with a random element of 20% was used, stratifying for hospital, age at randomisation (<70 vs ≥70 years), nodal involvement (negative vs positive vs indeterminate), WHO performance status (0 vs 1 or 2), planned SOC therapy, and regular aspirin or NSAID use (yes or no). Allocation was 1:1 to standard-of-care (SOC-alone) only group or SOC-alone with abiraterone acetate and prednisolone/prednisone group (SOC+AAP). There was no blinding to treatment allocation for practical reasons and the key efficacy outcome measures were objective.

Procedures

All patients received lifelong ADT using gonadotrophin-releasing hormone (GnRH) agonists, antagonists, or orchidectomy. Patients allocated to the SOC+AAP group were also planned to receive abiraterone (1000 mg daily) with prednisolone (5 mg daily). Treatment continued until progression

that usually included PSA but also required radiologic or clinical progression, or initiation of secondline therapy. Dose modifications were described in the protocol.

Patients were followed-up six-weekly until six months after randomisation, 12-weekly to two years, six-monthly to five years and then annually. PSA was measured at every follow-up visit; further tests were at the clinician's discretion. Nadir PSA was the lowest PSA reported within 24 weeks after randomisation. Regular safety monitoring was required as per the abiraterone product characteristics recommendations. Toxicities and symptoms were reported at regular follow-up visits, if associated with a change in treatment or when an adverse event was categorised as "serious". These were graded with Common Terminology Criteria (CTCAE) v3·0 until Feb-2015, v4.0 subsequently. Limited data were collected on long-term toxicity.

Metastatic disease risk group at randomisation was evaluated through whole body scintigraphy and CT or MRI staging scans. Bone scans were centralised and reviewed by two co-authors (AH and AA) with 10% independent review by a consultant uro-radiologist. Visceral metastases and Gleason score were recorded prior to randomization. Gleason score was reported locally by a clinically qualified pathologist. The metastatic disease risk group was classified according to the definition used in the LATITUDE trial, 1,2 with high-risk disease defined as at least 2 of: \geq 3 bone metastases; visceral metastases; Gleason score \geq 8.

Outcome measures and statistical analysis

The primary outcome for this comparison was overall survival, with secondary outcomes of failure-free survival, progression-free survival, metastatic progression-free survival, skeletal-related events, disease-specific survival, toxicity, and therapy for progression.

All analyses were by intention-to-treat. For time-to-event outcomes, the stratified log-rank test was used to test for differences between groups. Estimates of effect were obtained from stratified Cox regression models, with Kaplan Meier plots presented in KMunicate format. The Grambsch-Therneau test was used to check the proportional hazards assumption, with restricted mean survival times from a flexible parametric model taking precedence in the presence of non-proportional hazards (shown where needed). Statistical significance was two-sided, taken as a p-value of 0.05, with no formal adjustment for interim analyses since this was pre-considered in the design.

Differences in categorical variables were analysed using the Chi-squared test. The prevalence of adverse effects at two and four years after randomisation are presented for the solicited categories.

Further drug treatment at any time after primary treatment failure is also presented.

A sensitivity analysis was undertaken to exclude patients who did not meet the strictest interpretation of all the protocol eligibility criteria, which primarily related to baseline blood pressure. The eligibility criteria excluded patients with uncontrolled hypertension. Patients reported as being fit for the trial, with no signs of uncontrolled hypertension or other severe cardiovascular history, but whose single baseline blood pressure (BP) reading was out-of-range were conservatively excluded in sensitivity analysis.

RESULTS

Between 15-Nov-2011 and 17-Jan-2014, 1917 patients were randomised to the arms of STAMPEDE constituting the "abiraterone comparison". Of these, all 1003 patients with metastatic disease were analysed here: 502 (50%) allocated to standard treatment (SOC-alone group) and 501 (50%) to standard treatment plus abiraterone and prednisolone (SOC+AAP group) (**Figure 1**). Median age at randomisation was 67 years (IQR 62-71), 941 (94%) had newly diagnosed disease (**Table 1**). Metastatic disease risk group was retrospectively classified as low-risk in 436 (43%) patients, high in 473 (47%) and was unclassified in a further 94 (9%). Bone metastases were detected in 882 (88%) patients and distant lymph node metastases in 293 (29%). All baseline disease characteristics were balanced between randomised groups.

The database was locked for this analysis on 03-Apr-2020. Median follow-up was 73 months (6.1 years). Median time on abiraterone in the SOC+AAP group was 29 months (IQR 12-71) and 126 (25%) participants were still on their trial supplies of abiraterone at the data freeze.

Deaths were reported in 573/1003 (57%) participants including 329 (66%) in the SOC-alone group and 244 (49%) in the SOC+AAP group: HR=0.60 for SOC+AAP (95%CI 0.50 to 0.71, p<0.0001) (**Table 2**, **Figure 2A**). There was no evidence of non-proportional hazards in the treatment effect (p=0.78). Median survival was 46 months (IQR 25, 92) in the SOC-alone group and 79 months (IQR 33, not reached) in the SOC+AAP group; 5-year survival was 41% (95%CI 37% to 45%) for SOC-alone and 60% (95%CI 50% to 71%) for SOC+AAP. The sensitivity analyses excluding 157 patients (16%) did not change the primary outcome measure results HR=0.62 (95% CI 0.52-0.75; p=0.14x10-6).

Failure-free survival (FFS) events were reported for 437 (87%) in the SOC-alone group and 282 (56%) in the SOC+AAP group, HR=0.34 for SOC+AAP (95%CI 0.29 to 0.40, p<0.0001) (**Table 2**, **Figure 2B**). A statistically significant benefit of treatment with SOC+AAP, compared to SOC-alone, was observed in

all other secondary outcomes (**Table 2, Figures S1&S2**): progression-free survival (HR=0.58, 95%CI 0.49 to 0.69, p<0.0001), metastatic progression-free survival (HR=0.60, 95%CI 0.50 to 0.71, p<0.0001), skeletal-related events (HR=0.56, 95%CI 0.41, 0.76, p=0.0008) and disease-specific survival (HR=0.49, 95%CI 0.39 to 0.60, p<0.0001).

Focusing on the 91% (909/1003) of patients for whom metastatic disease risk group could be calculated, the relative effect of SOC+AAP on overall survival was similar in both low-risk and high-risk metastatic disease risk groups (low-risk HR=0.55, 95%Cl 0.41 to 0.76; high-risk HR=0.54, 95%Cl 0.43 to 0.69 respectively) (**Table 3**, **Figure 3**). The effect of SOC+AAP was also observed to be similar in both low-risk and high-risk metastatic disease risk groups for the secondary outcomes of failure-free survival, progression-free survival, metastatic progression-free survival, skeletal-related events and disease-specific survival.

Further treatment was reported for most patients within 1 year of first disease progression (**Table S1, Figure S3**). Patients allocated to the SOC-alone group were more likely to receive abiraterone or enzalutamide within 1 year (abiraterone, 19% vs 2%, Chi-square p<0.0001; enzalutamide, 16% vs 8%, Chi-square p=0.002). Reported use of docetaxel within 1 year after first progression was higher among patients allocated to SOC+AAP (32% SOC-alone and 40% SOC+AAP, Chi-square p=0.048).

Adverse event data was reported at 2 years after randomisation for 136 patients in the SOC-alone group whose disease had not already progressed and 291 patients in the SOC+AAP group who were still on treatment. Of these, data was received from 133 (98%) SOC-alone and 286 (98%) SOC+AAP patients, respectively. The worst reported grade of toxicity was similar between randomised groups (p=0.29, **Table S2**) with grade 3 toxicity for 12 (9%) in the SOC-alone group patients and 20 (7%) in the SOC+AAP group, and no grade 4 or 5 toxicity. Four years after randomisation, the worst grade of toxicity reported was again similar between randomised groups (p=0.56).

DISCUSSION

This updated follow-up of the STAMPEDE "abiraterone comparison" demonstrated that the effects reported previously ⁶ were robust. With 57% participants now deceased and a median follow-up of more than 6 years, this represented a considerable increase in information over the previous report (**Table S3**): these results are unlikely to change meaningfully with any further follow-up.

There was no evidence of difference in effect size when the patients were separated by metastatic disease risk group using the system defined by researchers for the LATITUDE trial.^{4,5} This is important as, in many regions, both the licensed indication and reimbursement for the drug are restricted to the high-risk group defined by the eligibility criteria for the LATITUDE trial. We have shown previously that the "low-risk" metastatic disease risk group constitutes >40% of patients presenting with metastatic prostate cancer. ^{6,10} We also carried out additional analyses using the definition of metastatic disease risk group employed in the CHAARTED trial. 11 Our previous analysis showed that the two systems for defining metastatic disease risk group largely coincided but that 18% (164/901) of patients were low-risk on one system and high-risk on the other (or vice versa). There was no evidence that the classifier used affected the overall conclusion with respect to the impact of disease burden on treatment effects. 8 The minority of patients for whom suitable imaging was unavailable are presented separately. This group will have had either missing scans or been staged using techniques such as PSMA-PET or whole-body MRI and thus are not directly classifiable using the separate systems for LATITUDE and CHAARTED. Our results strongly support the option for use of abiraterone for all patients starting long-term hormone therapy for metastatic prostate cancer, irrespective of metastatic disease risk group.

Table 4 shows the findings of STAMPEDE alongside the results from LATITUDE. Combining the aggregate results using standard meta-analysis methods further clarifies the survival advantage for SOC+AAP over SOC; this extended to the wider population of patients with metastatic prostate

cancer, not just those in the high-risk metastatic disease risk group defined for LATITUDE. Our long-term results are strikingly similar to those observed with both apalutamide^{1,2} and enzalutamide³ in trials with similar eligibility criteria to the metastatic population into STAMPEDE. While those agents are androgen receptor antagonists, all three drugs work by targeting the androgen receptor axis.

This suggests that a choice of any of these agents may be clinically reasonable and should be driven by secondary considerations such as side-effect profiles or cost rather than by primary efficacy or disease risk/metastatic burden. No additional toxicity data has been collected since the primary report in 2017, so we have not updated those aspects here. No further treatment for relapse had been reported for 29 of the 329 patients on the control arm who had died. Planned future access to national healthcare system data may facilitate reporting of additional long-term adverse events, such as late effects on cardiovascular effects, skeletal events and the need for additional systemic therapies.

Most patients in STAMPEDE had de novo metastatic disease, a higher proportion than most other trials in this setting and few patients had visceral metastatic disease at entry. Therefore, these trial data could not be used to explore whether there is a differential treatment effect by these characteristics.

The widely-accessible, alternative standard-of-care for men with hormone-sensitive metastatic prostate cancer is docetaxel. ^{11, 12} Controversy exists as to whether metastatic disease risk group predicts the effectiveness of the agent. Previous data from STAMPEDE supports the use of docetaxel as an alternative to androgen receptor targeting in all newly-diagnosed groups irrespective of metastatic disease risk group. ^{10, 13} Direct comparison of patient-related QoL outcomes previously supported the use of abiraterone over docetaxel, ¹⁴ however, costs of abiraterone are currently higher than docetaxel and hence reimbursement varies in different countries. As the abiraterone patent will be expired in most territories in the coming years, these costs can be expected to fall.

We have previously reported the effects of prostate radiotherapy for hormone-sensitive metastatic prostate cancer from another comparison in STAMPEDE. ¹⁵ Patients in that comparison did not receive upfront abiraterone hence we do not currently know the effect of the interaction between these two possible upfront therapies. The forthcoming data from the PEACE-1 trial, recently presented at ESMO, reports a failure free and overall survival advantage from the triplet compared to the ADT-abiraterone doublet. Further data are awaited from the ENZAMET and ARASENS trials on the same question. No trial has addressed the reverse question (should docetaxel be added to abiraterone). There will be quality of life plus relative fitness for docetaxel vs abiraterone issues that will likely limit uptake of the triplet therapy. Long-term follow-up of the complementary cohort of non-metastatic patients from this "abiraterone comparison" in STAMPEDE were analysed alongside first results from the trial "enzalutamide+abiraterone comparison" and show compelling evidence of improved metastases-free survival and overall survival with abiraterone-based therapy. Those non-metastatic patients did receive radiotherapy in the majority of cases, unless there was a clinical contraindication. ¹⁶

In conclusion, this extended analysis further reinforces the body of data on the substantial benefits of upfront targeting of the androgen receptor pathway using abiraterone acetate in all men with hormone-sensitive metastatic prostate cancer, irrespective of metastatic disease risk group.

ADMINISTRATIVE INFORMATION

Funding:

The sponsor was University College London, transferred during the comparison from the UK Medical Research Council (MRC). The trial was conducted by the MRC Clinical Trials Unit at UCL.

In the United Kingdom, it was funded by Cancer Research UK (CRUK_A12459) and the Medical Research Council (MRC_MC_UU_12023/25, MC_UU_00004/01), and supported by the UK Clinical Research Network. In Switzerland, it was funded by the Swiss Group for Cancer Clinical Research (SAKK). Industry collaboration and support for this comparison has been provided to the STAMPEDE protocol by Janssen. Further support to STAMPEDE has been provided by Astellas, Clovis Oncology, Janssen, Novartis, Pfizer and Sanofi-Genzyme. MRC employees were central to the conduct of the trial and the development of this manuscript.

The funding bodies had no role in determining this publication.

NDJ, CCP and DPD were supported by the National Institute for Health
Research (NIHR) Biomedical Research Centre at The Royal Marsden NHS
Foundation Trust and the Institute of Cancer Research, London. The views
expressed are those of the authors and not necessarily those of the NIHR
or the Department of Health and Social Care.

Conflict of Interest:

G Attard received personal fees from Sanofi Aventis, Astellas, Medivation, Novartis, Millennium Pharmaceuticals, Abbott Laboratories, Essa Pharmaceuticals, Bayer Healthcare Pharmaceuticals, Takeda, Janssen, Veridex, Roche/Ventana, Pfizer, the Institute of Cancer Research (ICR); grants from Astra Zeneca, Arno therapeutics, Innocrin Pharma, Janssen; and Royalty income from Institute of Cancer Research abiraterone, share of income through ICR's Rewards to discoverers scheme.

AJ Birtle received speaker fees and travel support from Janssen. S **Chowdhury** received speaker fees and/or manuscript writing and/or educational events from Astra Zeneca, Novartis/AAA, Clovis Oncology, Janssen, Bayer, Pfizer, Beigene & Astellas; is an advisory board member of Astellas, Janssen, Novartis/AAA, Bayer, Astellas, Athenex, Beigene, Clovis Oncology. He received consulting fees from Telix, Remedy Bio, Huma; research support from Clovis Oncology; and meeting/travel expenses from Janssen, Beigene; he is the founder of Curve.life and earns stock of Curve.life, Huma, Remedy Bio. N Clarke received honoraria from Astellas & Janssen; took a consulting/advisory role for Astellas, Janssen, Ferring, Bayer & Sanofi; was paid speakers fees from Janssen & Astellas; received funding for the institution from Astra Zeneca; received meeting and travel expenses from Janssen, Astellas, Sanofi, Astra Zeneca, Ferring & Ipsen J de **Bono** received personal fees from Amgen, Astellas, Astra Zeneca, Bayer, Bioxcel Therapeutics, Boehringer Ingelheim, Cellcentric, Daiichi, Eisai, Gentech Roche, Genmab, GlaxoSmithKline, Harpoon, Janssen, Menarini Silicon Biosystems, Merck Serono, Merck Sharpe & Dome, Orion Pharma, Pfizer, Qiagen, Sanofi Aventis, Sierra Oncology, Taiho, Terumo, Vertex Pharmaceuticals; grants received from Astellas, Bayer, Cellcentric, Daiichi, Genmab, GlaxoSmithKline, Janssen, Merck Serono, Merck Sharpe & Dome, Orion Pharma, Pfizer, Sanofi Aventis, Sierra Oncology, Taiho, Vertex Pharmaceuticals. Other payments received from Amgen, Astellas, Astra

Zeneca, Bayer, Bioxcel Therapeutics, Boehringer Ingelheim, Cellcentric, Daiichi, Eisai, Gentech Roche, Genmab, GlaxoSmithKline, Harpoon, Janssen, Menarini Silicon Biosystems, Merck Serono, Merck Sharpe & Dome, Orion Pharma, Pfizer, Qiagen, Sanofi Aventis, Sierra Oncology, Taiho, Terumo, Vertex Pharmaceuticals; in addition, Dr. De Bono has a patent DNA damage repair inhibitors for treatment of cancer (patent no. WO 2005 053662) licensed to Astra Zeneca, and a patent 17-substituted steroids useful in cancer treatment; patent no. S 5604213) licensed to Janssen. **S Gillessen** is on the advisory board of Menarini Silicon Biosystems, Aranda, Orion, Amgen, Tolero Pharmaceuticals, Astellas, Janssen, Merck Sharpe & Dome, Bayer, Roche, Pfizer, Telix Pharma, Bristol-Mysers Squibb, AAA International SA, Novartis, Modra Pharmaceuticals and the steering committee of AMGEN; a speaker: Orikata, SAKK, Beijing Family Hospital, ESMO, Swiss Academy of Multidisciplinary Oncology (SAMO); and on the speakers bureau of Janssen; she received travel/meeting expenses from ProteoMedix and for consultancy for S. Grassi Consulting; other payments received from DESO, RSI, Oncoforum. **C Gilson** received research funding to the institution from Janssen, Clovis Oncology, Sanofi, Astellas, Medical Research Council & Cancer Research UK. **D Ford** received speaker fees and/or manuscript writing and/or educational events from BMS, IPSEN, EUSA, Pfizer, ESAI; they received travel expenses from Janssen & IPSEN. **ND James** received research funding to the institution from Astellas, Astra Zeneca & Janssen; receipt of honoraria/fees on the advisory board for Astra Zeneca, Clovis Oncology, Janssen, Merck, Novartis & Sanofi: received fees as a speaker for Bayer & Novartis. **RE Langley** received an institutional grant from the MRC. MD Mason is an advisory board member for Endocyte & Clovis Oncology. **N McPhail** received consulting fees from GlaxoSmithKline, Eisai & IPSEN; received meeting attendance expenses from IPSEN and received conference fees from Bayer. **CJ Pezaro** received honoraria for lectures from AAA, Astra Zeneca, Janssen, they received meeting/travel support from Bayer & IPSEN. JM O'Sullivan received speaker fees from AAA, Astellas, Bayer, Janssen, Novartis, Sanofi and participated as an advisory board member and/or member of the data safety monitoring board for AAA, Astellas, Bayer, Janssen, Novartis & Sanofi. MKB Parmar received research funding to the institution from Astellas, Bayer, Clovis, Janssen, & Pfizer. NN Srihari received travel/meeting payments from Janssen. RJones received research funding to the institution from Bayer, Astellas & Pfizer; received honoraria on the advisory board for Janssen, Astellas, Bayer, Pfizer; received speaker fees from Janssen, Astellas, Bayer & Pfizer. MR **Sydes** received research funding to the institution from Astellas, Clovis Oncology, Janssen, Novartis, Pfizer, Sanofi-Aventis; received speaker fees from Lilly Oncology & Janssen; independent member of data monitoring committees. The other authors do not declare relevant competing interests for this work.

Ethics Statement:

Appropriate ethical review was in place for each participating country. All participants gave written, informed consent. The trial identification for

STAMPEDE is <u>NCT00268476</u> (clinicaltrials.gov) and <u>ISRCTN78818544</u> (<u>www.isrctn.com</u>).

Author Contributions:

NDJ was the Chief Investigator. MP developed the MAMS concept. NDJ was the Comparison Chief Investigator. MKBP, NDJ, MRS, REL, NWC, MDM and DPD designed the trial. DPD, NDJ, MDM, MKBP, MRS and NWC were Grant holders (UK). NDJ, NWC, AC, GA, CDB, SC, WRC, DPD, JSdB, DG, SG, CG, RJJ, REL, ZIM, DJM, RM, CCP, CP, HR, JMR, MLB, MDM, AWR, MKBP and MRS were members of the Trial Management Group. CA, CP and MB were part of trial operations. All authors collated data. AC, NJ, NWC, AA, MKBP, and MRS wrote the Statistical Analysis Plan. AC, CB and MRS performed the analyses. All authors interpreted the data. NDJ, AC, NWC and MRS wrote critical sections of the manuscript. All authors reviewed, edited and approved the final manuscript. The work reported in the paper has been performed by the authors, unless clearly specified in the text.

Data Availability Statement:

The data that support the findings of this study are available from the corresponding author upon request, and following approval by the MRC CTU at UCL.

Conference presentation:

Preliminary data underpinning this manuscript were presented at the European Society of Medical Oncology 2020: https://doi.org/10.1016/j.annonc.2020.08.871

Acknowledgements:

Large-scale trials do not happen without huge collaborations. Thanks to all central and site staff who have made the STAMPEDE trial happen. See Supplement and the <u>STAMPEDE website</u> for full list of investigators, oversight committees and contributors. And particular thanks to all the people who have chosen to participate in STAMPEDE and their families and friends who have supported them.

REFERENCES

- Chi KN, Agarwal N, Bjartell A, Chung BH, Pereira de Santana Gomes AJ, Given R, Juarez Soto A, Merseburger AS, Ozguroglu M, Uemura H, Ye D, Deprince K, Naini V, Li J, Cheng S, Yu MK, Zhang K, Larsen JS, McCarthy S, Chowdhury S, Investigators T. Apalutamide for Metastatic, Castration-Sensitive Prostate Cancer. N Engl J Med 2019;381:13-24.
- 2. Chi KN, Chowdhury S, Bjartell A, Chung BH, Pereira de Santana Gomes AJ, Given R, Juarez A, Merseburger AS, Ozguroglu M, Uemura H, Ye D, Brookman-May S, Mundle SD, McCarthy SA, Larsen JS, Sun W, Bevans KB, Zhang K, Bandyopadhyay N, Agarwal N. Apalutamide in Patients With Metastatic Castration-Sensitive Prostate Cancer: Final Survival Analysis of the Randomized, Double-Blind, Phase III TITAN Study. *J Clin Oncol* 2021: JCO2003488.
- 3. Davis ID, Martin AJ, Stockler MR, Begbie S, Chi KN, Chowdhury S, Coskinas X, Frydenberg M, Hague WE, Horvath LG, Joshua AM, Lawrence NJ, Marx G, McCaffrey J, McDermott R, McJannett M, North SA, Parnis F, Parulekar W, Pook DW, Reaume MN, Sandhu SK, Tan A, Tan TH, Thomson A, Tu E, Vera-Badillo F, Williams SG, Yip S, Zhang AY, Zielinski RR, Sweeney CJ, Investigators ET, the A, New Zealand U, Prostate Cancer Trials G. Enzalutamide with Standard First-Line Therapy in Metastatic Prostate Cancer. N Engl J Med 2019;381: 121-31.
- 4. Fizazi K, Tran N, Fein L, Matsubara N, Rodriguez-Antolin A, Alekseev BY, Ozguroglu M, Ye D, Feyerabend S, Protheroe A, De Porre P, Kheoh T, Park YC, Todd MB, Chi KN, Investigators L. Abiraterone plus Prednisone in Metastatic, Castration-Sensitive Prostate Cancer. *N Engl J Med* 2017;**377**:352-60.
- 5. Fizazi K, Tran N, Fein L, Matsubara N, Rodriguez-Antolin A, Alekseev BY, Özgüroğlu M, Ye D, Feyerabend S, Protheroe A, Sulur G, Luna Y, Li S, Mundle S, Chi KN. Abiraterone acetate plus prednisone in patients with newly diagnosed high-risk metastatic castration-sensitive prostate cancer (LATITUDE): final overall survival analysis of a randomised, double-blind, phase 3 trial. *The Lancet Oncology* 2019;**20**: 686-700.
- 6. James ND, de Bono JS, Spears MR, Clarke NW, Mason MD, Dearnaley DP, Ritchie AWS, Amos CL, Gilson C, Jones RJ, Matheson D, Millman R, Attard G, Chowdhury S, Cross WR, Gillessen S, Parker CC, Russell JM, Berthold DR, Brawley C, Adab F, Aung S, Birtle AJ, Bowen J, Brock S, Chakraborti P, Ferguson C, Gale J, Gray E, Hingorani M, Hoskin PJ, Lester JF, Malik ZI, McKinna F, McPhail N, Money-Kyrle J, O'Sullivan J, Parikh O, Protheroe A, Robinson A, Srihari NN, Thomas C, Wagstaff J, Wylie J, Zarkar A, Parmar MKB, Sydes MR, Investigators S. Abiraterone for Prostate Cancer Not Previously Treated with Hormone Therapy. N Engl J Med 2017;377: 338-51.
- 7. Armstrong AJ, Szmulewitz RZ, Petrylak DP, Holzbeierlein J, Villers A, Azad A, Alcaraz A, Alekseev B, Iguchi T, Shore ND, Rosbrook B, Sugg J, Baron B, Chen L, Stenzl A. ARCHES: A Randomized, Phase III Study of Androgen Deprivation Therapy With Enzalutamide or Placebo in Men With Metastatic Hormone-Sensitive Prostate Cancer. *J Clin Oncol* 2019;37:2974-86.
- 8. Hoyle AP, Ali A, James ND, Cook A, Parker CC, de Bono JS, Attard G, Chowdhury S, Cross WR, Dearnaley DP, Brawley CD, Gilson C, Ingleby F, Gillessen S, Aebersold DM, Jones RJ, Matheson D, Millman R, Mason MD, Ritchie AWS, Russell M, Douis H, Parmar MKB, Sydes MR, Clarke NW, Investigators S. Abiraterone in "High-" and "Low-risk" Metastatic Hormone-sensitive Prostate Cancer. Eur Urol 2019;76: 719-28.
- 9. Morris TP, Jarvis CI, Cragg W, Phillips PPJ, Choodari-Oskooei B, Sydes MR. Proposals on Kaplan-Meier plots in medical research and a survey of stakeholder views: KMunicate. *BMJ Open* 2019;**9**: e030215.
- 10. Clarke NW, Ali A, Ingleby FC, Hoyle A, Amos CL, Attard G, Brawley CD, Calvert J, Chowdhury S, Cook A, Cross W, Dearnaley DP, Douis H, Gilbert D, Gillessen S, Jones RJ, Langley RE, MacNair A, Malik Z, Mason MD, Matheson D, Millman R, Parker CC, Ritchie AWS, Rush H, Russell JM, Brown J, Beesley S,

Birtle A, Capaldi L, Gale J, Gibbs S, Lydon A, Nikapota A, Omlin A, O'Sullivan JM, Parikh O, Protheroe A, Rudman S, Srihari NN, Simms M, Tanguay JS, Tolan S, Wagstaff J, Wallace J, Wylie J, Zarkar A, Sydes MR, Parmar MKB, James ND. Addition of docetaxel to hormonal therapy in low- and high-burden metastatic hormone sensitive prostate cancer: long-term survival results from the STAMPEDE trial. *Ann Oncol* 2019;**30**: 1992-2003.

- 11. Sweeney CJ, Chen YH, Carducci M, Liu G, Jarrard DF, Eisenberger M, Wong YN, Hahn N, Kohli M, Cooney MM, Dreicer R, Vogelzang NJ, Picus J, Shevrin D, Hussain M, Garcia JA, Di Paola RS. Chemohormonal Therapy in Metastatic Hormone-Sensitive Prostate Cancer. *N Engl J Med* 2015;**373**: 737-46.
- 12. James ND, Sydes MR, Clarke NW, Mason MD, Dearnaley DP, Spears MR, Ritchie AW, Parker CC, Russell JM, Attard G, de Bono J, Cross W, Jones RJ, Thalmann G, Amos C, Matheson D, Millman R, Alzouebi M, Beesley S, Birtle AJ, Brock S, Cathomas R, Chakraborti P, Chowdhury S, Cook A, Elliott T, Gale J, Gibbs S, Graham JD, Hetherington J, Hughes R, Laing R, McKinna F, McLaren DB, O'Sullivan JM, Parikh O, Peedell C, Protheroe A, Robinson AJ, Srihari N, Srinivasan R, Staffurth J, Sundar S, Tolan S, Tsang D, Wagstaff J, Parmar MK, investigators S. Addition of docetaxel, zoledronic acid, or both to first-linelong-term hormone therapy in prostate cancer (STAMPEDE): survival results from an adaptive, multiarm, multistage, platform randomised controlled trial. *Lancet* 2016;387:1163-77.
- 13. Sydes MR, Spears MR, Mason MD, Clarke NW, Dearnaley DP, de Bono JS, Attard G, Chowdhury S, Cross W, Gillessen S, Malik ZI, Jones R, Parker CC, Ritchie AWS, Russell JM, Millman R, Matheson D, Amos C, Gilson C, Birtle A, Brock S, Capaldi L, Chakraborti P, Choudhury A, Evans L, Ford D, Gale J, Gibbs S, Gilbert DC, Hughes R, McLaren D, Lester JF, Nikapota A, O'Sullivan J, Parikh O, Peedell C, Protheroe A, Rudman SM, Shaffer R, Sheehan D, Simms M, Srihari N, Strebel R, Sundar S, Tolan S, Tsang D, Varughese M, Wagstaff J, Parmar MKB, James ND, Investigators S. Adding abiraterone or docetaxel to long-term hormone therapy for prostate cancer: directly randomised data from the STAMPEDE multi-arm, multi-stage platform protocol. Ann Oncol 2018;29: 1235-48.
- 14. Rush HL, Murphy L, Morgans AK, Clarke NW, Cook AD, Attard G, Macnair A, Dearnaley DP, Parker CC, Russell JM, Gillessen S, Matheson D, Millman R, Brawley CD, Pugh C, Tanguay JS, Jones RJ, Wagstaff J, Rudman S, O'Sullivan JM, Gale J, Birtle A, Protheroe A, Gray E, Perna C, Tolan S, McPhail N, Malik Zl, Vengalil S, Fackrell D, Hoskin P, Sydes MR, Chowdhury S, Gilbert DC, Parmar MKB, James ND, Langley RE. Quality of life for men with prostate cancer contemporaneously randomly allocated to receive either docetaxel or abiraterone in the STAMPEDE trial. *J Clin Oncol* (Accepted 14-Sep-2021).
- 15. Parker CC, James ND, Brawley CD, Clarke NW, Hoyle AP, Ali A, Ritchie AWS, Attard G, Chowdhury S, Cross W, Dearnaley DP, Gillessen S, Gilson C, Jones RJ, Langley RE, Malik ZI, Mason MD, Matheson D, Millman R, Russell JM, Thalmann GN, Amos CL, Alonzi R, Bahl A, Birtle A, Din O, Douis H, Eswar C, Gale J, Gannon MR, Jonnada S, Khaksar S, Lester JF, O'Sullivan JM, Parikh OA, Pedley ID, Pudney DM, Sheehan DJ, Srihari NN, Tran ATH, Parmar MKB, Sydes MR, Systemic Therapy for Advanced or Metastatic Prostate cancer: Evaluation of Drug Efficacy i. Radiotherapy to the primary tumour for newly diagnosed, metastatic prostate cancer (STAMPEDE): a randomised controlled phase 3 trial. Lancet 2018;392:2353-66.
- 16. Attard G, Murphy L, Clarke NW, Cross W, Jones RJ, Parker CC, Gillessen S, Cook A, Brawley C, Amos CL, Atako N, Pugh C, Buckner M, Chowdhury S, Malik Z, Russell JM, Gilson C, Rush H, Bowen J, Lydon A, Pedley I, O'Sullivan JM, Birtle A, Gale J, Srihari N, Thomas C, Tanguay J, Wagstaff J, Das P, Gray E, Alzoueb M, Parikh O, Robinson A, Syndikus I, Wylie J, Zarkar A, Thalmann G, de Bono JS, Dearnaley DP, Mason MD, Gilbert D, Langley RE, Millman R, Matheson D, Sydes MR, Brown LC, Parmar MKB, James ND, Systemic Therapy in Advancing or Metastatic Prostate cancer: Evaluation of Drug Efficacy i. Abiraterone acetate and prednisolone with or without enzalutamide for high-risk non-metastatic prostate cancer: a meta-analysis of primary results from two randomised controlled phase 3 trials of the STAMPEDE platform protocol. *Lancet* 2022;399: 447-60.

TABLES AND FIGURES

Figure 1: CONSORT diagram

Figure 2: Overall survival by allocated treatment

Figure 3: Overall survival by allocated treatment and metastatic disease risk group

Table 1. Baseline characteristics

	SOC-alone			OC+AAP	All		
		n=502		n=501	l	n=1003	
Age (years)							
Median (IQR)	67	(62-72)	67	(62-71)	67	(62-71)	
Range		39-84		42-85		39-85	
Eligibility category							
Newly diagnosed	475	(95%)	466	(93%)	941	(94%)	
Relapsing	27	(5%)	35	(7%)	62	(6%)	
PSA (ng/ml)							
Median (IQR)	97.2	(26.0-358)	96.3	(29-371)	96.9	(27.3-363)	
Range	0.	6-10530	0.	1-21460	0.	1-21460	
Metastatic disease risk gro	up						
Low-risk	220	(44%)	208	(42%)	428	(43%)	
High-risk	232	(46%)	241	(48%)	473	(47%)	
Unclassified	50	(10%)	52	(10%)	102†	(10%)	
Site of metastases*							
Bone	448	(89%)	434	(87%)	882	(88%)	
Liver	8	(2%)	7	(1%)	15	(2%)	
Lung	21	(4%)	21	(4%)	42	(4%)	
Distant lymph nodes	150	(30%)	143	(29%)	293	(29%)	
Other .	26	(5%)	23	(5%)	49	(5%)	

^{*} patients can be in multiple categories

Key: IQR = Interquartile range; SOC = Standard-of-care; AAP = abiraterone acetate + prednisolone/prednisone

[†] includes 14 patients at Swiss sites for whom imaging could not be obtained

Table 2. Primary and Secondary outcomes

	SOC-alone n=502		<u>S</u>		
Overall survival					
Events	329				
% alive at 5 yrs (95%CI)	41%	(37,45)	60%	(55,64)	
HR=vs. SOC-alone (95%CI), p	(Reference)		0.60	(0.50, 0.71)	< 0.0001
RMST (months), p(proportional hazards)	54	(51,57)	66	(63,69)	0.78
Failure-free survival					
Events	437			282	
% event-free at 5 yrs (95%CI)	13%	(11,17)	45%	(41,50)	
HR=vs. SOC-alone (95%CI), p	(Reference)		0.34	(0.29, 0.40)	< 0.0001
RMST (months), p(proportional hazards)	24	(21,27)	55	(51,59)	0.0001
Progression-free survival					
Events	323			241	
% event-free at 5 yrs (95%CI)	37%	(33,42)	54%	(50,59)	
HR=vs. SOC-alone (95%CI), p	(Reference)		0.58	(0.49, 0.69)	< 0.0001
RMST (months), p(proportional hazards)	47	(43,51)	62	(59,66)	0.038
Metastatic PFS					
Events	309			230	
% event-free at 5 yrs (95%CI)	40%	(36,45)	56%	(52,61)	
HR=vs. SOC-alone (95%CI), p	(Reference)		0.60	(0.50, 0.71)	< 0.0001
RMST (months), p(proportional hazards)	50	(46,53)	64	(60,67)	0.13
Skeletal-related events					
Events	100			76	
% event-free at 5 yrs (95%CI)	76%	(71,80)	82%	(78,86)	
HR=vs. SOC-alone (95%CI), p	(Reference)		0.56	(0.41,0.76)	0.0008
RMST (months), p(proportional	78	(74,81)	84	(82,87)	0.33
hazards)					
Disease-specific survival					
Events	255			156	
% event-free at 5 yrs (95%CI)	50%	(45,55)	72%	(67,76)	
HR=vs. SOC-alone (95%CI), p	(Reference)		0.49	(0.39, 0.60)	< 0.0001
RMST (months), p(proportional hazards)	60	(57,64)	75	(72,78)	0.97

Key: SOC = Standard-of-care; AAP = abiraterone acetate + prednisolone/prednisone; 95%CI = 95% confidence interval; RMST = restricted mean survival time; p = p-value; Reference = reference arm; yrs = years

Table 3. Primary and Secondary outcomes, by metastatic disease risk group using LATITUDE criteria

	Metastatic disease risk group											
	<u>Low-risk</u>			High-risk			Unclassified†					
	<u>SC</u>	OC-alone	<u>so</u>	C+AAP	SC	OC-alone	<u>so</u>	C+AAP	<u>sc</u>	OC-alone	<u>SO</u>	C+AAP
		n=220	r	n=208		n=232	r	n=241		n=45	n	n=43
Overall survival												
Events	118		75		178		145		29		22	
% alive at 5 yrs, (95%CI)	55%	(48,61)	72%	(65,77)	28%	(22,34)	49%	(43,55)	40%	(26,54)	59%	(42,72)
HR=vs. SOC-alone (95%CI), p	0.54	(0.40, 0.74)		<0.0001	0.54	(0.43, 0.69)		<0.0001	0.63	(0.33, 1.23)		0.180
Failure-free survival												
Events	178		92		215		165		40		22	
% event-free at 5 yrs, (95%CI)	21%	(16,26)	61%	(54,67)	6%	(3,9)	31%	(25,37)	18%	(8,30)	44%	(29,59)
HR=vs. SOC-alone (95%CI), p	0.32	(0.25, 0.42)		< 0.0001	0.28	(0.22, 0.36)		< 0.0001	0.33	(0.17, 0.64)		0.002
Progression-free survival												
Events	118		73		169		146		32		19	
% event-free at 5 yrs, (95%CI)	50%	(43,57)	70%	(63,76)	25%	(19,31)	39%	(33,46)	36%	(22,49)	59%	(42,73)
HR=vs. SOC-alone (95%CI), p	0.55	(0.40, 0.75)		< 0.0001	0.56	(0.46, 0.72)		< 0.0001	0.38	(0.19, 0.75)		0.007
Metastatic PFS												
Events	113		66		164		142		30		19	
% event-free at 5 yrs, (95%CI)	52%	(45,59)	73%	(66,79)	28%	(22,34)	41%	(34,47)	39%	(25,53)	59%	(42,73)
HR=vs. SOC-alone (95%CI), p	0.52	(0.37,0.72)		<0.0001	0.59	(0.47,0.75)		<0.0001	0.44	(0.22, 0.88)		0.009
Skeletal-related events												
Events	35		24		55		44		9		8	
% event-free at 5 yrs, (95%CI)	84%	(78,89)	88%	(82,92)	65%	(56,73)	78%	(71,83)	77%	(57,88)	75%	(56,87)
HR=vs. SOC-alone (95%CI), p	0.47	(0.27,0.83)		0.010	0.51	(0.33, 0.79)		0.008	0.83	(0.29, 2.39)		0.82
Disease-specific survival												
Events	90		39		138		100		25		15	
% event-free at 5 yrs, (95%CI)	64%	(57,70)	86%	(80,90)	37%	(30,44)	60%	(53,66)	46%	(31,60)	72%	(54,84)
HR=vs. SOC-alone (95%CI), p	0.36	(0.24,0.54)		<0.0001	0.49	(0.37,0.65)		<0.0001	0.48	(0.22, 1.04)		0.050

[†] Scans were unavailable for patients at sites in Switzerland, 14 further patients therefore do not appear in this table

Key: SOC = Standard-of-care; AAP = abiraterone acetate + prednisolone/prednisone; 95%CI = 95% confidence interval; RMST = restricted mean survival time; p = p-value; Ref = reference arm; yrs = years

Table 4. Combined analyses from STAMPEDE and LATITUDE

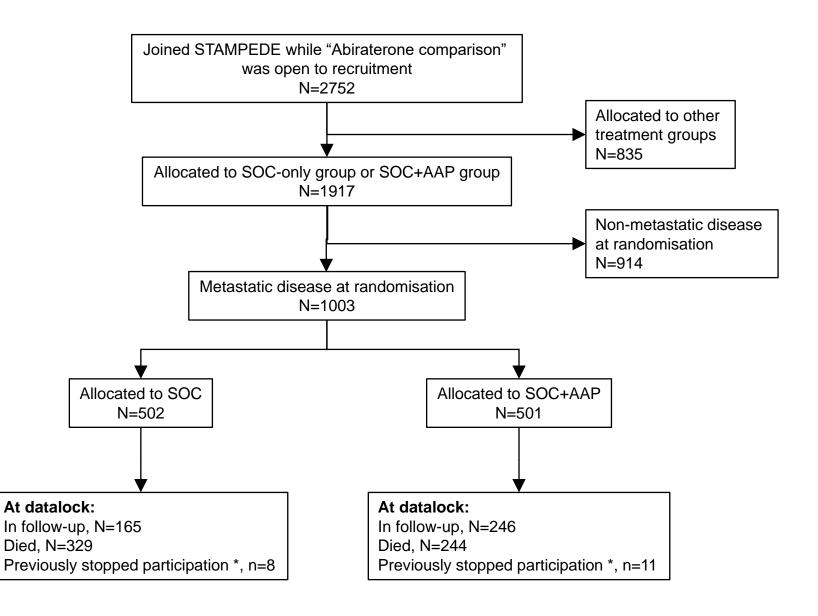
Trial & Population	Published	Pts	Control	Research	Hazard ratio (95% CI)
LATITUDE					
M1, High-risk	First results: 20174	1199	232 / 602	169 / 597	0.62 (0.51—0.76)
	Updated results: 2019 ⁵	1199	305 / 602	230 / 597	0.66 (0.56—0.78)
STAMPEDE "abiraterone co	omparison"				
All: M0 and M1, any risk	First results: 2017 ⁶	1917	262 / 957	184 / 960	0.63 (0.52—0.76)
Subset: M1, any risk	First results: 2017 ⁶	1002	218 / 502	150 / 501	0.61 (0.49—0.75)
	Updated results (here)	1002	329 / 502	244/ 501	0.60 (0.50—0.71)
Subset: M1, high-risk	First results: 2019 ¹⁸	473	136 / 232	94 / 241	0.54 (0.41—0.70)
	Updated results (here)	473	178 / 232	145 / 241	0.54 (0.43—0.69)
Combined					
Metastatic, any risk			634 / 1104	182 / 1097	0.63 (0.50—0.71)
Metastatic, high-risk			483 / 843	182 / 829	0.62 (0.54—0.71)

Note: Risks defined using the metastatic disease risk group system used for LATITUDE.

¹ Same data freeze as 2017 paper

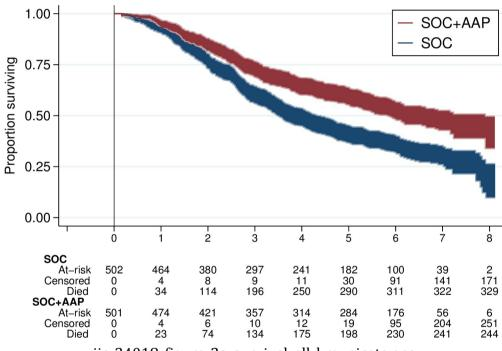
Initial results from the STAMPEDE trial for advanced prostate cancer showed that adding abiraterone acetate and prednisone (AAP) to androgen deprivation therapy improved progression-free survival. Here, the authors present long-term results of metastatic patients in the STAMPEDE trial. Median follow-up increased from 52 to 73 months. They found that AAP improved overall survival of all metastatic prostate cancer patients, whether their disease was high-risk or low-risk.



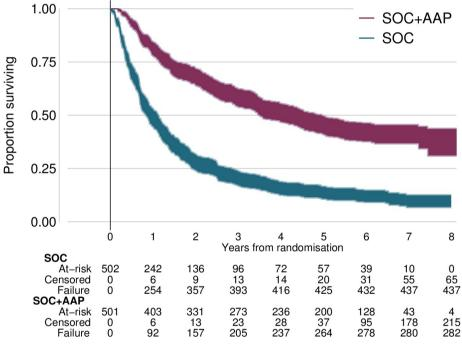


 $^{^{\}star}$ withdrew and refused permission for future health data to be collected SOC = standard-of-care

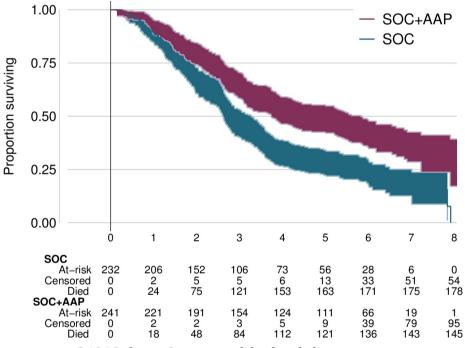
AAP = Abiraterone acetate plus prednisolone/prednisone



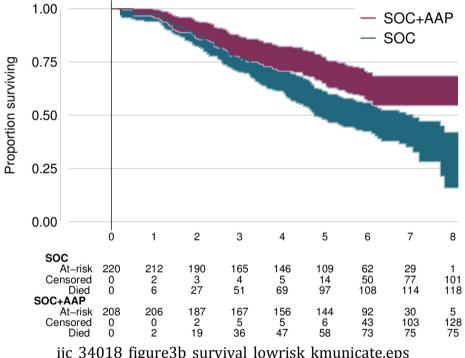
ijc_34018_figure-2a_survival_all_kmunicate.eps



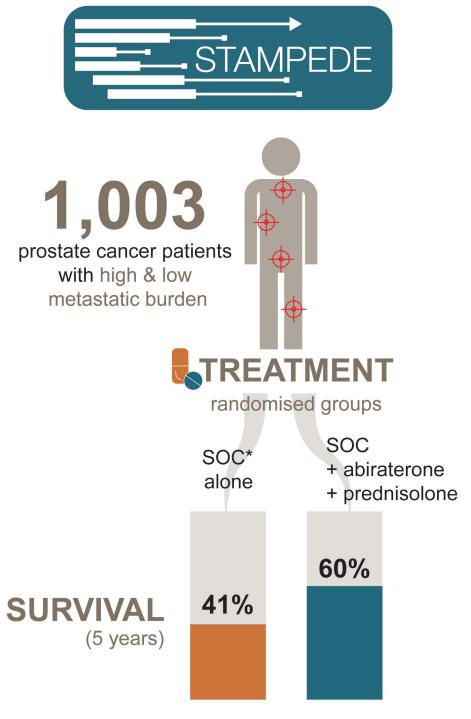
ijc_34018_figure-2b_ffs_all_kmunicate.eps



ijc_34018_figure3a_survival_highrisk_kmunicate.eps



ijc_34018_figure3b_survival_lowrisk_kmunicate.eps



*SOC = standard-of-care